

SUMMER – 2019 EXAMINATION MODEL ANSWER

Subject: Data communication

Subject Code:

22322

Important Instructions to examiners:

- 1) The answers should be examined by key words and not as word-to-word as given in the model answer scheme.
- 2) The model answer and the answer written by candidate may vary but the examiner may try to assess the understanding level of the candidate.
- 3) The language errors such as grammatical, spelling errors should not be given more Importance (Not applicable for subject English and Communication Skills).
- 4) While assessing figures, examiner may give credit for principal components indicated in the figure. The figures drawn by candidate and model answer may vary. The examiner may give credit for any equivalent figure drawn.
- 5) Credits may be given step wise for numerical problems. In some cases, the assumed constant values may vary and there may be some difference in the candidate's answers and model answer.
- 6) In case of some questions credit may be given by judgement on part of examiner of relevant answer based on candidate's understanding.
- 7) For programming language papers, credit may be given to any other program based on equivalent concept.

Q. No	Sub O N	Answer	Marking Scheme
	Q.N.		Schenne
1.		Attempt any FIVE of the following:	10
	(a)	Define Protocol. State key elements of Protocol.	2M
	Ans.	A protocol is defined as "a set of rules that governs the	Definitio
		communication between computers on a network".	n 1M
		The key elements of protocol are as follows:	Any two
		1.Syntax	elements
		2.Semantics	$^{1/2}M$
		3.Timing	each
	(b)	List different types of guided media.	2M
	Ans.	The different types of guided media are	
		1. Twisted pair cable	Any two
		2. Co-axial cable.	types
		3. Fiber -optic cable	1M each
	(0)	Define line of sight propagation	2M
	(c)	Define line of sight propagation.	Z 1 VI
	Ans.	Line of sight propagation is a characteristic of electromagnetic radiation or acoustic wave propogation which means waves travel in	
		radiation of acoustic wave propogation which means waves traver in	



Subject: Data	communication Subject Code: 22	.322
	a direct path from the source to the receiver .Electromagnetic transmission includes light emissions travelling in a straight line. The rays or waves may be diffracted, refracted, reflected or absorbed by atmosphere an obstructions with material and generally cannot travel over the horizon or behind obstacles.	Correct definitio n 2M
(d)	Define multiplexing. List its type.	2M
Ans.	Multiplexing is the process in which multiple data streams, coming from different sources, are combined and transmitted over a single data channel or data stream. The following three major multiplexing techniques are discussed:	Definitio n 1M
	 Frequency division multiplexing Wavelength division multiplexing Time division multiplexing 	Types 1M
(e)	Define switching. List its types.	2M
Ans.	The process by which nodes forward data at one of its inputs to one of its outputs is known as switching.	Definitio n 1M
	The types of switching are: 1. Circuit Switching 2. Packet switching	Types ^{1/2} M each
(f)	List any four functions of Data link layer.	2M
Ans.	The functions of Data link layer are as follows: 1. Link establishment and termination	Any
	2. Physical addressing	four
	3. Frame sequencing	function ^{1/2} M
	4. Frame Acknowledgment5. Error control	-
	6. Flow control	each
(g)	Enlist various IEEE standards for wireless communication. (any four)	2M
Ans.	The various IEEE standards for wireless communication are as follows:	Any
	 802.11 802.11a 802.11b 	four standard s ^{1/2} M
	 802.110 802.11n 802.11ac 	each



SUMMER – 2019 EXAMINATION MODEL ANSWER

Subj	ject: Data	communication Subject Code: 22	2322
2.	(a) Ans.	Attempt any THREE of the following: Explain the process of FSK modulation with diagram. In FSK, frequency of sinusoidal carrier is shifted between two discrete values. One of these frequencies (f_1) represents a binary 1 and other value (f_2) represents binary 0.There is no change in amplitude of carrier. It consists of voltage controlled oscillators (VCO) which produce sinewaves at frequencies f_1 and f_0 . Corresponding to "binary 0 "input, the VCO produces a sinewave of frequency f_0 whereas corresponding to binary 1 input VCO produces a sinewave of frequency f_1 .	12 4M Explana tion 2M
		$ \begin{array}{c} 1v \\ 0v \\ lnput binary sequence \\ 1v \\ 0v \\ -1v \\ f_1 \\ f_1 \\ f_2 \\ \end{array} $ time time time time time time time time	Diagram 2M
	(b) Ans.	 Explain any four standard organizations. 1. ISO (International organization for standardization: The ISO is a multinational body whose membership is drawn mainly from the standards creating committees of various governments throughout the world. The ISO is active in developing cooperation in the realms of scientific, technological and economic activity. 2. International Telecommunication Union-Telecommunication Standards Sector (ITU-T): The United nations responded by forming as part of its International Telecommunication Union (ITU), a committee the consultative Committee for International Telegraphy and Telephony (CCITT). This committee was devoted to research and establishment of standards for telecommunications in general and for phone and data systems. 3. American National Standards Institute (ANSI): ANSI is private non-profit organization affiliated with U.S. federal government. 	4M Any four standard organiza tions 1M each



SUMMER – 2019 EXAMINATION MODEL ANSWER

Subject: Data	communication Subject Code: 22	.322
	 All ANSI activities are undertaken for the welfare of the united states and its citizen occupying primary importance. Institute of Electrical and Electronics engineers (IEEE): IEEE is the largest professional engineering society in the world International in scope, it aims to advance theory, creativity, and product quality in the fields of electrical engineering, electronics and radio as well as in all related branches of engineering. Electronic Industries Association (EIA): Aligned with ANSI, EIA is a nonprofit organization devoted to the promotion of electronics manufacturing concerns. Its activities include public awareness education and lobbying efforts in addition to standards development. 	
(c)	Explain propagation modes in fiber optic cable with neat	4 M
Ans.	 diagram. The different propagation modes in fiber optic cable are as follows: Multimode step index fiber: In multimode step index fiber, the core has one density and the cladding has another density. Destination of the core density of the core has one density and the cladding has another density. Therefore at the interface, there is a sudden change that is why it is called step index. Multiple beams take different paths on reflection as shown in figure. The beam that strikes core at a smaller angle that has to be reflected many more times than the beam that shifted the core at a larger angle to reach other end. This means that at the destination, all beams do not reach simultaneously. It is used for short distances. Multimode graded-index fiber: 	Explana tion 2M Diagram 2M

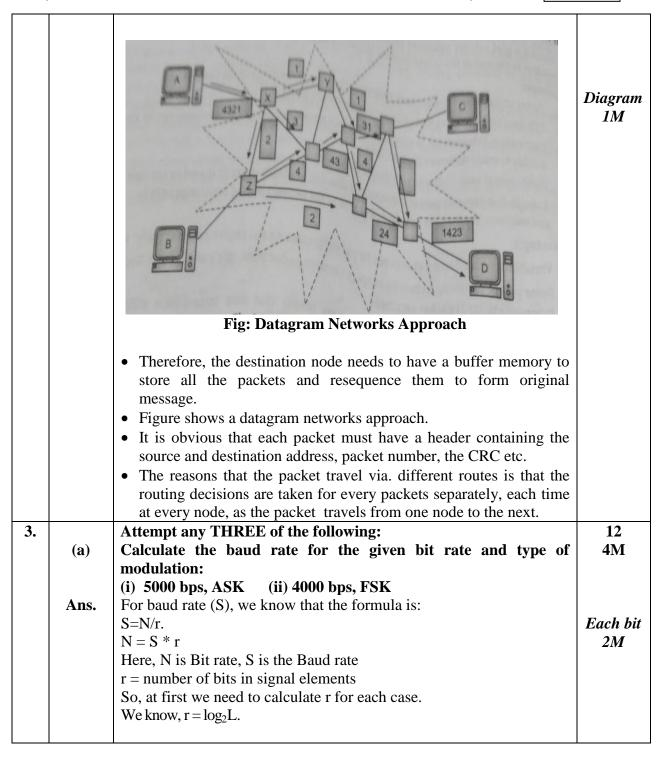


Subject: Dat	a communication Subje	ect Code:	22322]
	 In this, core itself is made of a material of varying de The density is the highest at the core and graduatowards the edge. Therefore, a beam gas through gradual refraction grourve except that the horizontal beam travels unchanter in the state of the	ally decreativing rise to aged. e of light to orizontal. than that y. close enote	to a that	
(d) Ans.	Explain datagram approach for packet switching. In the datagram approach of packet switching, ea considered as a totally independent packet from all other Even when there are multiple packets sent by the sa same destination for the same message, each packet is in all other packets from point of view of network an different path. Figure Illustrate packet switching in datagram netwo Hence, computer A is sending four packets to another These four packets belong to the same original messa via different routes and also can arrive at the destin different order than how the source A has sent them.	rs. Intersource Independen Ind can foll Intersapproa Intercomputer Inge, but tra	e to t of low Explanach. T D. avel	ana



SUMMER – 2019 EXAMINATION MODEL ANSWER

Subject: Data communication





SUMMER – 2019 EXAMINATION MODEL ANSWER

Subject: Data communication

	·	
	i)For ASK, $r = log_2 2 = 1$ S=5000 bps/1=5000 baud ii) For FSK, $r = log_2 2 = 1$ S=4000bps/1=4000 baud	
(b)	Explain the construction of Shielded Twisted Pair Cable.	4M
Ans.	STP is similar to UTP but with each pair covered by an additional copper braid jacket or foil wrapping. This shielding helps to protect the signals on the cables from external interference. Shielding provides a means to reflect or absorb electric fields that are present around cables. Shielding comes in a variety of forms from copper braiding or copper meshes to aluminized.	Explana tion 2M
	STP is more expensive than UTP but has the benefit of being able to support higher transmission rates over longer distances.	
	STP is heavier and more difficult to manufacture, but it can greatly improve the signaling rate in a given transmission scheme Twisting provides cancellation of magnetically induced fields and currents on a pair of conductors.	
	Magnetic fields arise around other heavy current-carrying conductors and around large electric motors. Various grades of copper cables are available, with Grade 5 being the best and most expensive.	
	STP is used in IBM token ring networks.	
	Jacket Foil Shield and Training of Shield and	Diagram 2M
	Figure: Construction of Shielded Twisted Pair	



SUMMER – 2019 EXAMINATION MODEL ANSWER

Subject: Dat	ta communication Subject Code: 22	322
(c)	Five channels each with 200kHz bandwidth are multiplexed using FDM. Find minimum bandwidth of the link if guard band of 10kHz is used.	4M
Ans.	Five channels each with 200 kHz bandwidth are multiplexed using FDM.	
	For five channels, we need at least four guard bands. Guard Bands of 10 KHz is used.	Correct answer
	This means that the required bandwidth is atleast 5*200+4*10=1040 KHz.	<i>4M</i>
(d)	Assuming odd parity, find the parity bit for each of the following data unit:	4M
	(i) 1011010 (ii) 0010110 (iii) 1001111 (iv) 1100000	
Ans.	Odd parity refers to number of '1' present in a byte to be transmitted should be odd. (i) 1011010:	
	Step 1: Count the number of '1's in the byte Answer: 4	
	Step 2: compute the parity bit Answer: 1011010 1 Since the total number of 1's is 4, the odd parity will have a value of '1'.	Each bit 1M
	(ii) 0010110:	
	Step 1: Count the number of '1's in the byte Answer: 3	
	Step 2: compute the parity bit Answer: 0010110 0 Since the total number of 1's is 3,the odd parity will have a value of '0'.	
	(iii) 1001111: Step 1: Count the number of '1's in the byte	
	Answer: 5 Step 2: compute the parity bit	
	Answer: 1001111 0 Since the total number of 1's is 5, the odd parity will have a value of '0'.	



SUMMER – 2019 EXAMINATION MODEL ANSWER

Subject: Data communication

		(iv)1100000:	
		Step 1: Count the number of '1's in the byte	
		Answer: 2	
		Step 2: compute the parity bit	
		Answer: 1100000 1	
		Since the total number of 1's is 2, the odd parity will have a value of	
		'1'.	
4.		Attempt any THREE of the following:	12
••	(a)	A signal carries five bits in each signal element. If 1600 signal	4M
	(a)	elements are sent per second, find the baud rate and bit rate in	
		kbps.	
	Ans.	Baud rate is number of signal elements per second.	
	Alls.	Bit rate is the number of bits per second.	Baud
		-	вана rate 2M
		We also know that $S=N/r$ where S is the baud rate, N is the bit rate	rate 2111
		and r is the bits in each signal element.	
		In this case 1600 signal elements are sent non second	D ¹ 4
		In this case 1600 signal elements are sent per second.	Bit rate
		So baud rate is 1600.	2M
		$\mathbf{N}_{\text{res}} = \mathbf{C} + \mathbf{C} \mathbf{O} \mathbf{O} + \mathbf{C} \mathbf{O} \mathbf{O} + \mathbf{C} \mathbf{O} \mathbf{O} \mathbf{O} \mathbf{O} \mathbf{O} \mathbf{O} \mathbf{O} O$	
		Now $S=1600, r=5$ and N is unknown.	
		So N=S*r=1600*5=8000 bps or 8 kbps.	
	(1)	Therefore the bit rate is 8kbps.	
	(b)	Explain the reason for using different frequency bands for uplink	4M
		and downlink in satellite communication.	
	Ans.	The uplink frequency is the frequency which is used for transmission	
		of signals from earth station transmitter to the satellite.	
			2
		The downlink frequency is the frequency which is used for	reasons-
		transmission of signals from the satellite to the earth station receiver.	2M each
		Uplink frequency is different from downlink frequency for following	
		reason:	
		• The satellite transmitter generates a signal that would jam its own	
		receiver; if both uplink and downlink shared the same frequency.	
		• Trying to receive and transmit an amplified version of the same	
		uplink waveform at same satellite will cause unwanted feedback	
		or ring around from the downlink antenna back into the receiver.	
		 Frequency band separation allows the same antenna to be used for 	
		both receiving and transmitting, simplifying the satellite	
		bour receiving and transmitting, simplifying the satemite	



SUMMER – 2019 EXAMINATION MODEL ANSWER

Subject: Data communication

Subject Code: 2

	hardware.	
	• To overcome the above-mention difficulties satellite repeaters must involve some form of frequency translation before power amplification.	
	umphilouton.	
	So, Uplink frequency is different from downlink frequency.	
(c)	Explain the process of asynchronous TDM with example.	4M
Ans.	Asynchronous TDM: 1. It is also known as statistical time division multiplexing.	
	2. Asynchronous TDM is called so because is this type of	
	multiplexing, time slots are not fixed <i>i.e.</i> the slots are flexible.	
	3. Here, the total speed of input lines can be greater than the capacity	
	of the path.	Explana
	4. In synchronous TDM, if we have <i>n</i> input lines then there are <i>n</i> slots in one frame. But in asynchronous it is not so.	tion 2M
	5. In asynchronous TDM, if we have <i>n</i> input lines then the frame	
	contains not more than <i>m</i> slots, with <i>m</i> less than $n (m < n)$.	
	6. In asynchronous TDM, the number of time slots in a frame is based on a statistical analysis of number of input lines.	
	on a statistical analysis of number of input lines.	
	Frame 3 Frame 2 Frame 1 Frame 3 Frame 2 Frame 1 Frame 3 Frame 2 Frame 1 Prame 3 Frame 3 Frame 3 Frame 2 Frame 1 Prame 3 Frame 3 Fram	
	Asynchronous TDM	
	7. In this system slots are not predefined, the slots are allocated to any	
	of the device that has data to send.	
	8. The multiplexer scans the various input lines, accepts the data from the lines that have data to send, fills the frame and then sends the frame access the line.	
	frame across the link. 9. If there are not enough data to fill all the slots in a frame, then the	
	frames are transmitted partially filled.	



SUMMER – 2019 EXAMINATION MODEL ANSWER

22322 Subject Code: **Subject: Data communication Example:** Asynchronous Time Division Multiplexing is depicted in fig. Here we have five input lines and three slots per frame. 1. In Case 1, only three out of five input lines place data onto the Example link i.e. number of input lines and number of slots per frame are 2Msame. 2. In Case 2, four out of five input lines are active. Here number of input line is one more than the number of slots per frame. 3. In Case 3, all five input lines are active. In all these cases, multiplexer scans the various lines in order and fills the frames and transmits them across the channel. The distribution of various slots in the frames is not symmetrical. In case 2, device 1 occupies first slot in first frame, second slot in second frame and third slot in third frame. AAAAA 2 BBB M A1 E5 C3 A1 E6 D4 C3 A1 B2 E5 D4 C3 B2 A1 E5 D4 C3 B2 A1 3 cccc U Number of Active Lines=5 DDD X Case 3 5 EEEE Explain the process of Checksum with example. **(d) 4M** Checksum: Ans. Checksum is an error detection method. Error detection using checksum method involves the following steps-Step-01: At sender side. *Explana* tion 2M • If m bit checksum is used, the data unit to be transmitted is divided into segments of m bits. • All the m bit segments are added. • The result of the sum is then complemented using 1's complement arithmetic.



SUMMER – 2019 EXAMINATION MODEL ANSWER

Subject:	Data communicationSubject Code:223.	322	
	• The value so obtained is called as checksum.		
	Step-02:		
	• The data along with the checksum value is transmitted to the receiver.		
	Step-03:		
	At receiver side,		
	 If m bit checksum is being used, the received data unit is divided into segments of m bits. All the m bit segments are added along with the checksum value. The value so obtained is complemented and the result is checked. Then, following two cases are possible- 		
	Case-01: Result = 0		
	If the result is zero,		
	 Receiver assumes that no error occurred in the data during the transmission. Receiver accepts the data. <u>Case-02: Result ≠ 0</u> 		
	If the result is non-zero,		
	Receiver assumes that error occurred in the data during the transmission.Receiver discards the data and asks the sender for retransmission.		
	Checksum Example:		
	Consider the data unit to be transmitted is- 1001100111100010001001001000100	Exampl 2M	!e
	Step-01: At sender side, The given data unit is divided into segments of 8 bits as-	<i>2 IVI</i>	
	10011001 11100010 00100100 10000100		
	Now, all the segments are added and the result is obtained as-		



Subject: Data	a communication Subject Code: 22	.322
	 10011001 + 11100010 + 00100100 + 10000100 = 1000100011 Since the result consists of 10 bits, so extra 2 bits are wrapped around. 00100011 + 10 = 00100101 (8 bits) Now, 1's complement is taken which is 11011010. Thus, checksum value = 11011010 <u>Step-02:</u> The data along with the checksum value is transmitted to the receiver. <u>Step-03:</u> At receiver side, The received data unit is divided into segments of 8 bits. All the segments along with the checksum value are added. Sum of all segments + Checksum value = 00100101 + 11011010 = 11111111 Complemented value = 00000000 Since the result is 0, receiver assumes no error occurred in the data and therefore accepts it. 	
(e)	In Bluetooth communication calculate the length of frame for following scenarios:	4M
	(i) Three slot (ii) Five slot Assume data rate = 1 mbps	
Ans.	 In Bluetooth communication, when the link speed or data rate is 1Mbps each slot length is 625µs or 1600 hops/sec Packets can be of 1, 3, 5 slots. i) Since each slot length is 625µs, Total length of the frame containing three slots is 625*3=1875µs, Or 1600*3=4800 hops/sec ii) Since each slot length is 625µs, Total length of the frame containing five slots is 625*5=3125µs, Or 1600*=8000 hops/sec. 	Each bit 2M
5. (a)	Attempt any TWO of the following: Explain Microwave transmission with its advantages and	12 6M
Ans.	disadvantages.	



SUMMER – 2019 EXAMINATION MODEL ANSWER

Subject: Data communication

Subject Code: 22

 Microwave: Electromagnetic waves having frequencies between 1 and 300GHz are called microwaves. Microwaves are unidirectional. When an antenna transmits microwave waves, they can be narrowly focused. This means that the sending and receiving antennas need to be aligned. The unidirectional property has an obvious advantage. A pair of antennas can be aligned without interfering with another pair of aligned antennas. The following describes some characteristics of microwave propagation: Microwave propagation is line-of-sight. Very high-frequency microwaves cannot penetrate walls. This characteristics can be a disadvantage if receivers are inside buildings. The microwave band is relatively wide, almost 299 GHz. Therefore wider subbands can be assigned, and a high data rate is possible. Use of certain portions of the band requires permission from authorities Applications: Microwaves, due to their unidirectional properties, are very useful when unicast (one-to-one) communication is needed between the sender and the receiver. They are used in cellular phones, satellite networks, and wireless LANs. 	Explana tion 4M
 Advantages: Installation of towers and associated equipments is cheaper than laying down a cable of 100KM length. Less maintenance as compared to cables. Repeaters can be used. So effect of noise is reduced. No adverse effects such as cable breakage. Due to the use of highly directional antenna no interference is there. Size of transmitter and receiver reduces due to the use of high frequency. Disadvantages: Signal strength at the receiving antenna reduces due to multipath reception. 	Any two advanta ges and disadvan tages 1M each



SUMMER – 2019 EXAMINATION MODEL ANSWER

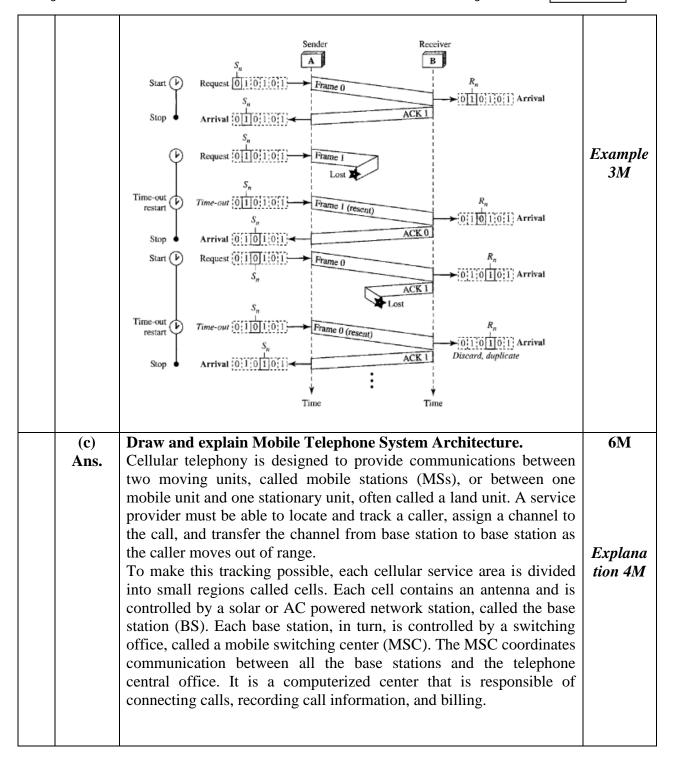
Subject: Data communication

	• The transmission will be affected by the thunderstorms and other atmospheric phenomenon.	
 (b)	Explain stop and wait ARQ with example.	6M
(b) Ans.	Explain stop and wait ARQ with example. Stop and Wait: This is a very simple method where in the sender sends one frame of data and necessarily waits for an acknowledgement (ACK) from the receiver before sending the next frame. Only after the sender receives and acknowledgement for a frame does it send the next frame. Thus, the transmission always takes the form Data-ACK-Data-ACKetc, where the Data frames are sent by the sender, and the ACK frames are sent by the receiver back to the sender. This is shown in figure. The stop-and wait- approach is pretty simple to implement. Every frame must be individually acknowledged before the next frame can be transmitted. However, therein also lies its drawback. Since the sender must receive each acknowledgement before it can transmit the next frame, it makes the transmission very slow. Senter Data ACK ACK	6M Explana tion 3M
	Example:	



SUMMER – 2019 EXAMINATION MODEL ANSWER

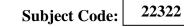
Subject: Data communication





SUMMER – 2019 EXAMINATION MODEL ANSWER

Subject: Data communication



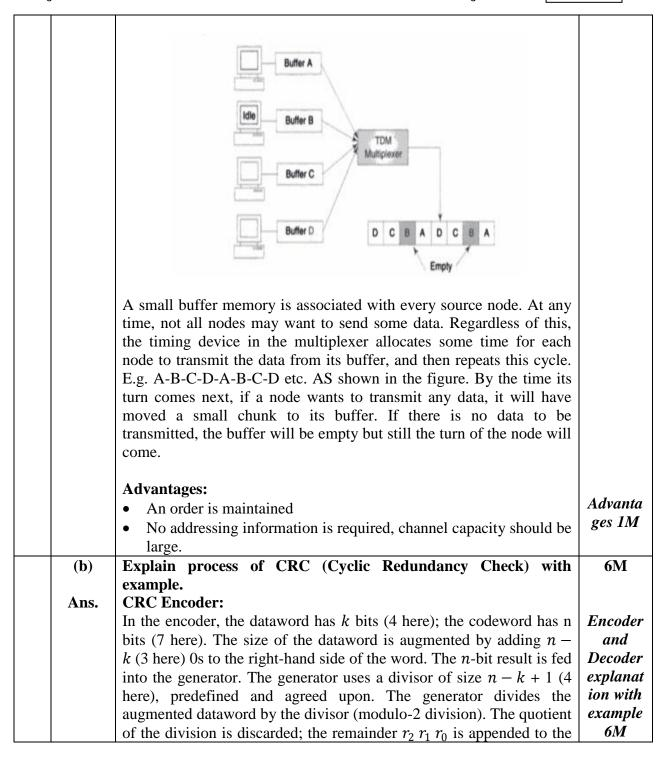
		Mobile switching center (MSC) Public switched telephone network (PSTN) phone	Diagram 2M
		Cell size is not fixed and can be increased or decreased on the population of the area. The typical radius of a cell is 1 to 12mi. High- density areas require more, geographically smaller cells to meet traffic demands than do low-density areas. Once determined, cell size to optimized to prevent the interference of adjacent cell signals. The transmission power of each cell is kept low to prevent its signal from interfering with those of other cells.	
6.	(-)	Attempt any TWO of the following:	12 (M
	(a)	Explain process of synchronous time division multiplexing with its advantages.	6M
	Ans.	Synchronous TDM or TDM: In the technique called synchronous TDM, also referred to as TDM, the time slice is allocated to a source node regardless of whether it wants to send some data or not. This is a fairly simple mechanism to identify, at a destination node, which data originated from which source node, since every source node has a fixed time slot. Therefore, the position of the data within the data frame specifies its origin. However, it can be a very wasteful scheme, because the time slot is allotted to a source node even if it has nothing to send.	Explana tion with diagram 5M



SUMMER – 2019 EXAMINATION MODEL ANSWER

Subject: Data communication

Subject Code: 22





SUMMER – 2019 EXAMINATION MODEL ANSWER

Subject: Data communication

Subject Code: 2

